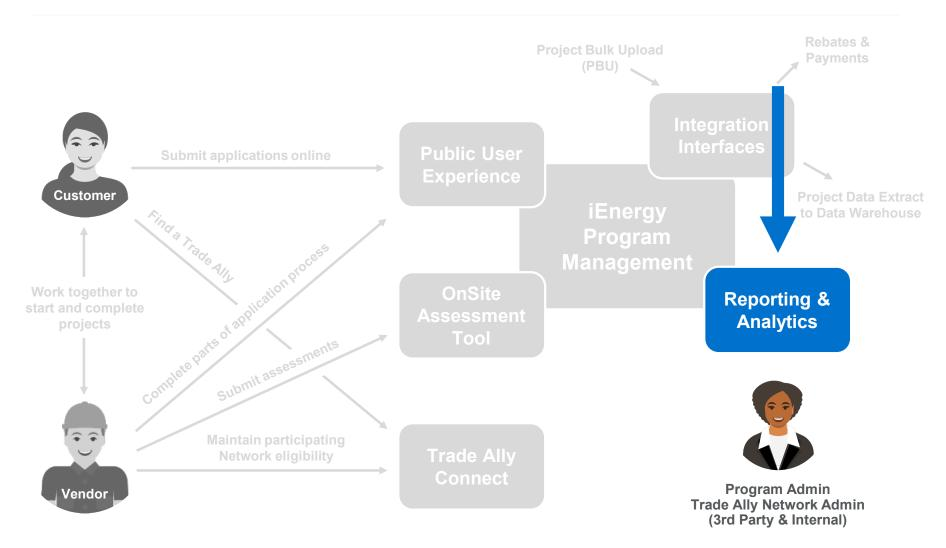




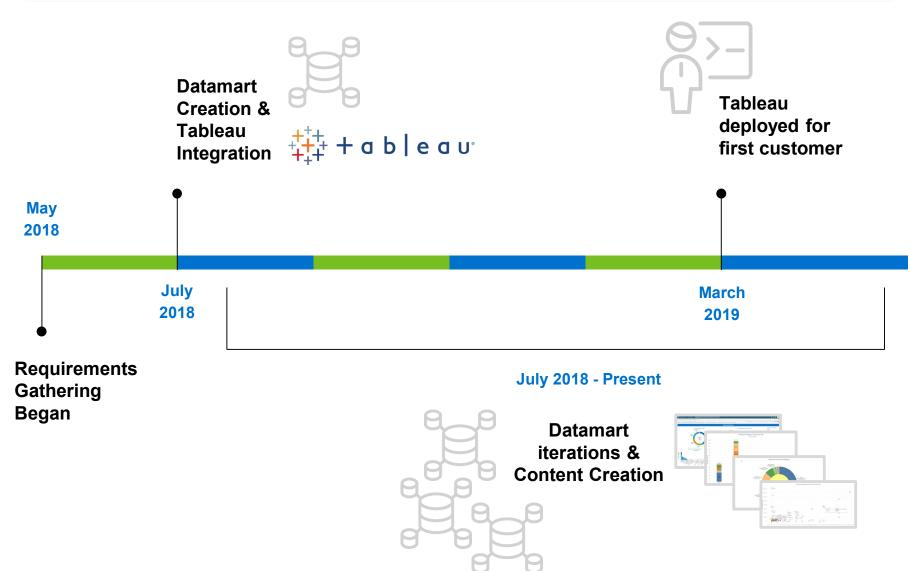


iEnergy Platform





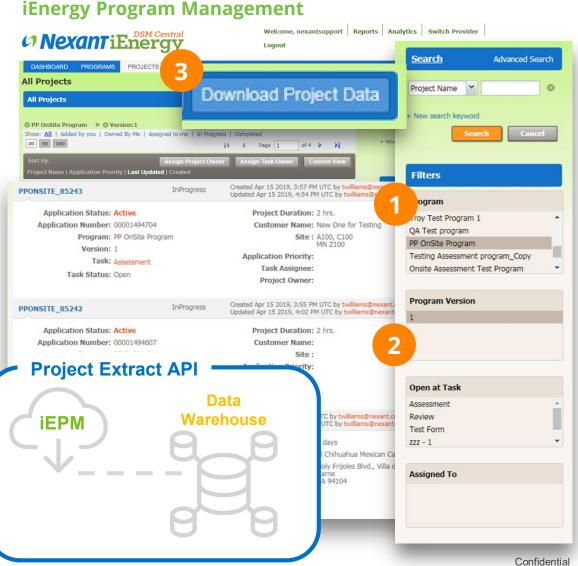
Reporting & Analytics - Recent Updates





Reporting & Analytics - Operate & Export

- Live data
- **Drill into Projects**
- **Out-of-the-box**
- Filter & Search
- **Download Extract**
- **API** for project extract

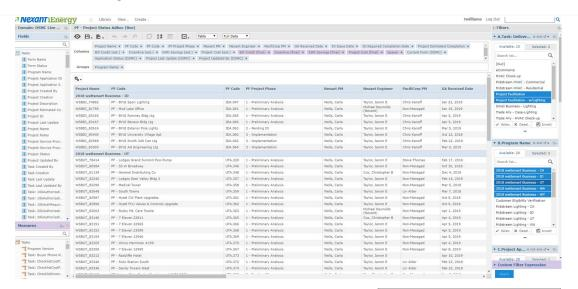


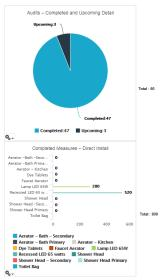


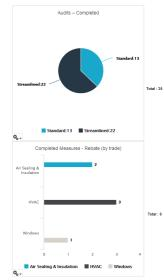
Reporting & Analytics - Reports

- Adhoc Reports
- iReports
- Live data or overnight refresh









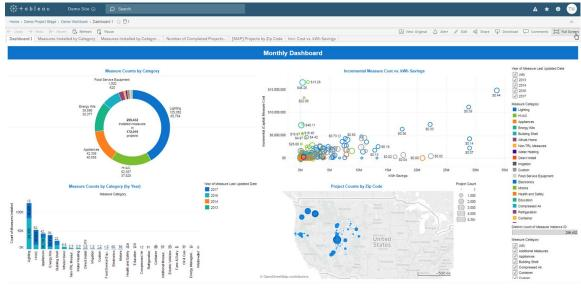
Efficienc	cy Wo	rks H	omes Ser	vice I	Provi	der Score	Card	
Contractor:		Man-of-Steel Contractors						
Tier:								
Score:		0						
Projects Initiat	Contra	Contractor			0			
Projects Initiated	vising Team				1			
City		Homes Up		graded		Total Measures		
Fort Collins		0				0		
Loveland		1			4			
Longmont	0				0			
Estes Park	0				0			
Total		1			4			
Project QCs Completed			0					
QCs with Corrections Notice				0				
Rebate Status				Number of Status				
Approved						4		
Review Pending				0				
Missing Information				0				
On Hold				0				
Waiting on Commissioning				0				
Rejected				0				
Investments by Customers		Program Rebates				% of Investment Covered by Rebates		
\$1.00		\$920			92,000.00%			
kWh Savings Last Mo			0		Van	r to Date	732.00	

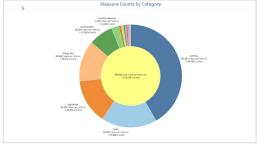


Reporting & Analytics - Analytics

- Self-serve data exploring
- Advanced visual tools
- Dynamic filtering& sorting
- New datamart













Reporting & Analytics – Tableau: How it works

Deployment

- Deploy the datamart
- Enable Tableau



Setup users

Dashboards

- Collect requirements
- Build dashboards







Reporting & Analytics

DEMO





Reporting & Analytics - Proposed Enhancements

- Continued iterations of datamart
- Additional facts & dimensions
- ✓ Trainings



Lunch

Kings Point/Brooklyn Rooms 12:00 – 1:30 p.m.